Properties of a Non-Competitive Electricity Market Dominated by Hydroelectric Power

Finn R. Førsund and Michael Hoel

NOTA DI LAVORO 86.2004

MAY 2004 IEM – International Energy Markets

Finn R. Førsund and Michael Hoel, Department of Economics, University of Oslo

This paper can be downloaded without charge at:

The Fondazione Eni Enrico Mattei Note di Lavoro Series Index: http://www.feem.it/Feem/Pub/Publications/WPapers/default.htm

Social Science Research Network Electronic Paper Collection: http://ssrn.com/abstract=XXXXXX

The opinions expressed in this paper do not necessarily reflect the position of Fondazione Eni Enrico Mattei

Properties of a Non-Competitive Electricity Market Dominated by Hydroelectric Power

Summary

An important conclusion from the literature on hydropower is that if there are no other constraints than the available water reservoirs for a year, and operating costs are ignored, the competitive (and socially optimal) outcome is characterized by the (present value) price being constant through the year. A second important conclusion is that the outcome under monopoly generally will differ from this, provided that the demand functions differ across different days (or other sub-periods) of the year. We show that even if the demand function is the same all days of the year, the monopoly outcome will generally differ from the competitive outcome. The difference is caused by the profit function of a price-setting producer of hydropower being non-concave. This non-concavity can be caused by short-run capacity limits either on exports and imports of electricity, or on the supply of alternative electricity sources.

Keywords: Electricity prices, Hydropower

JEL Classification: L12, L13, L94, Q25

Address for correspondence:

Michael Hoel Department of Economics University of Oslo P.O. Box 1095 Blindern N-0317 Oslo Norway Phone: +47 22 858387 Fax: +47 22 855035 E-mail: mihoel@econ.uio.no

1. Introduction

The deregulation of the electricity power production system in many countries in the last decade has stimulated interest in the possibilities of producers behaving strategically. This is especially so for systems with a significant contribution from hydropower with storage of water. As pointed out in Edwards (2003) 1/3 of all countries in the world depend on hydropower for over 50% of their electricity. For USA the share is 10%, but for countries like New Zealand and Brazil the shares are 80 and 90 % respectively. Norway has a share of 99% and is the sixth largest producer of hydropower in the World, and the largest in Europe. We should also be aware of the importance of regionalized market power. Hydropower may be quite significant in regions within countries with a small national share. The reason for the concern about potential market power abuse of hydro producers is that it is not so easy to detect by regulators because market power is exercised by a reallocation of release of water from the reservoirs compared with what would be the socially desired release pattern. Market power may be used without any spilling of water, which is comparatively easy to detect. The almost costless instantaneous change in hydro generation within the effect capacities makes it perfect for strategic actions in competition with thermal generators with both costs and time lags involved in changing production levels.

The reservoirs play a crucial role for the ability to act strategically over time. In Norway the reservoirs have a capacity of 85% of yearly inflow. In addition there are hydro generation utilising the run of rivers without any storage possibilities making up 20% of yearly normal production. The generation of electricity from stored water in the reservoirs is almost instantaneous and draws insignificant current costs. The capacity of the pipes leading from the dam to the turbines and the turbine installation determines the effect capacity, while the amount of stored water determines the energy capacity. The (vertical) height of the head determines the conversion factor from water to electricity. A finer engineering point is that as water is tapped the conversion efficiency decreases since the height of the head is decreased. As mentioned the costs associated with the level of production of a hydropower system are negligible. Costs are incurred due to maintenance and overseeing the operations and are independent of the level of output. A power station may even be run from a command centre

located somewhere else utilising electronic connections, thus a power station may be unmanned.

Optimal short-term utilisation of hydro power systems, with *must-take* run of rivers (water has to be processed as it flows due to lack of storage), independent reservoirs and hydrologically connected ones, is a special subject within engineering. In order to derive rules for practical use large simulation models are usually developed encompassing details about effect (turbine) capacities, energy storage capacities and public regulations of utilisation pattern of water both of dams and water flows off the turbines (due to environmental or other considerations). Most complex models also take into consideration uncertainties of inflow of water to the reservoirs and uncertainty of demand due to outdoor temperature.

Within economics papers dealing with economic aspects of short-run management of hydropower at a manageable analytical level are not so many (see Edwards (2003) for documentation of this observation). In order to focus on key aspects standard simplifications are to disregard hydrologically linked power stations, assume fixed conversion factors from stored water to electricity and disregard uncertainties. Details about operating the dams and limits on release of water from power stations are usually just expressed by minimum and/or maximum constraints on use of water. Maximum constraints on water use will then also capture limited effect capacity, and maximum constraint on storage will capture the limit of the available energy.

An assumption of no binding restriction on the amount of water that can be stored within the yearly cycle of precipitation makes the decision of how to manage the stored water similar to the decision about the utilisation of a finite non-renewable natural resource. However, the limited horizon of one year makes the use of discounting of less interest. It is the discounting that drives Hotelling's rule of the resource price increasing with the rate equal to the rate of social discount. The main focus in hydropower management is on how to distribute the water on the sub periods within a year, i.e. from the most aggregate summer-winter consideration to the detailed hour by hour utilisation during the 24 hours of a day.

We will consider a region (that may be a country) within an area serviced by a common infrastructure of power lines. The power supply within the region may then be supplemented

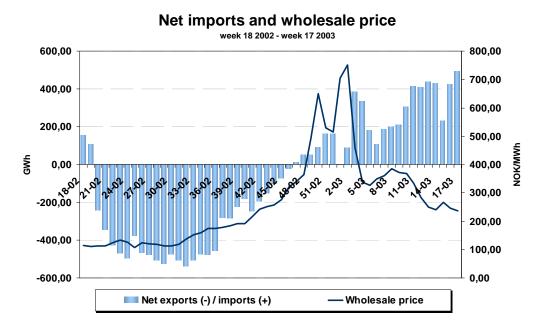


Figure 1. Imports/exports and prices

with imports or part of the regional supply may be exported. The utilisation of hydropower will naturally be influenced by these possibilities.

As an illustration the export/import for Norway and the wholesale price of electricity for the period week 18 (starting 29 of April) of the year 2002 to week 17 (ending 27 of April) of the year 2003 (the natural cycle of inflows to the reservoirs) is shown in Figure 1. This was a period with an unprecedented increase in the spot price since the deregulation in 1991 at the end of year 2002 and beginning of the next year. Norway went through a "mini" California crisis with price increasing with a factor of about 7 between lowest summer price and highest winter price. The 64,000 \$ question still being investigated by the Norwegian authorities is whether this was due to the use of market power or just the market functioning normally in the face of a significant less precipitation during the fall than expected earlier in the year. We see that while the price level of spring and summer were low the export was considerable, and when the price started to increase sharply in December the imports shoot up. However, the price declined again during the winter months while imports continued to climb and remained high throughout April 2003. This development of exports and prices are consistent both with the use of market power by using up water in the summer season by exporting in order to benefit from a higher price in the winter period, and with price takers benefiting from a higher price on the export market than at home, and then realising that the expectations about inflows of water in the late autumn were wrong. The use of reservoirs in the summer for export may also reflect the capacity limit on reservoirs and expectations about inflows threatening overflow in the autumn.

The use of market power by hydro producers has some characteristics setting it apart from standard analyses of market power. One characteristic is the zero current operating costs. It is only the opportunity cost of water that constitutes operating costs. This implies that a hydro producer with a reservoir always has to solve a dynamic problem, in contrast to the situation for a thermal producer. Coupled with storage of water and sufficient effect capacity a hydro producer can follow other strategies than thermal competitors. The key question is the scheduling of water over the periods, varying from an hour as a unit and considering 24 hours as the decision period, and yearly seasons following the pattern of inflows to the dams. But if spilling of water is to be avoided, a hydro producer cannot simply reduce output in every period to extract rent from the market. The total inflow over a yearly cycle must be used.

Use of market power by hydro producers is covered in Crampes and Moreaux (2001) using simplifying assumptions as discussed above. A two-period model is considered and the standard result of a monopoly following the strategy of equalising marginal revenues of the periods, resulting in a reallocation of water from periods with relative inelastic demand to periods with relatively more elastic demand, is established. A constraint on the transferability of water from one period to the next is not considered. In passing it is mentioned that only identical demand function will maintain equal prices for the two periods in the monopoly case.

Borenstein et al. (2002) investigated the possible use of market power by hydro producers when thermal capacities are also present at the backdrop of the California crisis. The formal model is the same as the model in Bushnell (2003) dealing with strategic scheduling of the hydro producer with different assumptions about the behaviour of the thermal producers. When a monopolist controls thermal capacities, the equalisation of the marginal revenue rule over the periods is confirmed. Period-specific demand functions are assumed, generally implying that the electricity price differs across periods.

An important conclusion from the literature discussed above is that if there are no other constraints than the available water reservoirs for a year, and operating costs are ignored², the competitive (and socially optimal) outcome is characterized by the price being constant through the year³. A second important conclusion is that the outcome under monopoly generally will differ from this, as the monopolist will equalize marginal revenue across periods. If demand elasticities differ across periods (at any given price), this implies that the price will vary across periods under monopoly. The purpose of the present paper is to show that even if the demand function is same all days of the year, the monopoly outcome will generally differ from the competitive outcome.

In our model the monopoly outcome will be identical to the competitive outcome if either there is no trade between the region considered and outside regions, or if trade can take place at an exogenous foreign price and there are no capacity limits on trade. However, for the more relevant case with trade possibilities but capacity constraints on imports and exports, we show that the monopoly outcome will generally differ from the competitive outcome. The reason for this is that the monopolist will exploit these constraints by exporting as much as the constraint permits on some days of the year, and restricting output so buyers import as much as the trade constraint permits on other days.

The rest of the paper is organized as follows. Section 2 gives a brief description of the socially optimal use of water reservoirs in a hydroelectric power system. This outcome is also the competitive equilibrium. Section 3 presents the equilibrium for the simplest possible monopoly case. The analysis is extended by introducing various complications in Sections 4-6: Section 4 discusses the case of a dominant firm with a competitive fringe. In Section 5 we relax our assumptions that the export/import price of electricity is fixed and that there are no transmission costs. Finally, demand fluctuations through the year are introduced in Section 6. Section 7 concludes.

² Introducing a constant unit operating cost would not change this result.

³ Strictly speaking, it is the present value price that is constant through the year. However, for such a short period as a year, the difference between a zero interest rate and a positive interest at a normal yearly rate is negligible. To simplify notation, we therefore set the interest rate equal to zero in this paper.

2. Socially optimal use of water reservoirs

Assume that demand for electricity is given by f(p) each day of the year, where p is the price of electricity. In Section 6 we shall consider the more realistic case where demand varies over the year. Setting costs equal to zero, the social value of electricity production x on any day is given by

(1)
$$U(x) = \int_{0}^{x} f^{-1}(s) ds$$

Total production of electricity over the year is given by the sum of precipitation of the year. We ignore the fact that in the beginning of the year this amount is uncertain, although we briefly discuss the consequences of uncertainty in the end of Section 3.

The sum of precipitation is denoted by X^* . Average electricity production per year is thus given by $x^*=X^*/365$. Ignoring discounting through the year, the socially optimal distribution of the total amount of electricity is simply to have the same electricity production all days of the year, i.e. $x_t = x^*$ for all *t*. Formally, this follows from the fact that U(x) is concave, so that $x_t = x^*$ for all *t* is the solution to the optimisation problem

(2) max $\sum_{t} U(x_{t})$ s.t. $\sum_{t} x_{t} \leq X^{*}$

This outcome is also a competitive outcome. If the price is equal to $p^*=f^{-1}(x^*)$ on all days, producers cannot do better than to supply x^* all days of the year.

3. Monopoly

Assume now that a monopolist owns all of the power generating capacity. The profit per day of the monopolist is then given by $\pi(x) = x f^{-1}(x)$. If this function is concave and x^* is lower than the profit maximizing output level x^m , as in Figure 2, the socially optimal outcome ($x_t = x^*$ for all t) is also the profit maximizing outcome for the monopolist. Formally, the solution to (2) does not change when U(x) is replaced by $\pi(x)$, as long as $\pi(x)$ is concave. The case where $x^* > x^m$ is trivial, and will not be considered further. The assumption that $\pi(x)$ is concave, however, is crucial to the result that the monopolist's production profile is socially optimal. This is illustrated in Figure 3. If the monopolist in this case chooses constant

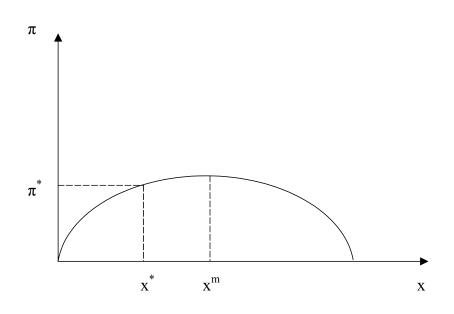


Figure 2

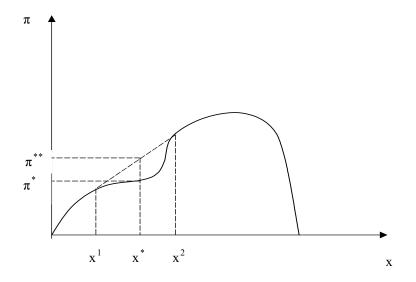


Figure 3

production (= x^*) throughout the year, it would get a profit π^* per day. However, the monopolist can do better. By producing x^1 some days of the year and x^2 on the remaining days, and choosing the number of days with each output level so that average output is x^* , the monopolist achieves an average profit of π^{**} per day (see Figure 3).

It is well known that the demand function may have such properties that the profit function of the monopolist is non-concave as in Figure 3. But is there any particular reason to believe that this is the case in an electricity market? At least for the Norwegian electricity market there is an important feature making this a very realistic possibility. Assume that electricity can be traded with neighbouring regions at an exogenous price p^0 . Export and import of electricity require transmission cables, and these will have some maximal capacity. In the short run this capacity is given, denote this capacity limit by c. Throughout the paper we assume that the transmission cables are owned by profit maximizing price takers (or a government agency that behaves in the same way). Until Section 5 we assume that there are no short-run transmission costs.

With the assumptions above, the demand function facing the domestic monopolist will no longer be given by f(p), but instead by f(p)-c for $p > p^0$ and f(p)+c for $p < p^0$, see Figure 4a. The corresponding profit function is illustrated in Figure 4b⁴.

We shall from now on assume that

(3)
$$x^* < f(p^0) + c$$

This means that in the social optimum (and competitive equilibrium) the constant electricity price will be p^0 or higher. If $x^* > f(p^0)$ -c, the competitive price will be p^0 throughout the year. In this case the exact production profile throughout the year in the social optimum is not completely determined, but on all days it must be possible to satisfy the domestic demand $f(p^0)$ without violating the constraints on the export/import capacity. If $x^* \le f(p^0)$ -c, production will be x^* on each day of the year, imports will be at the capacity limit throughout the year, and the constant price will be $f^{-1}(x^*+c)$ in the social optimum. The owners of the transmission cables will in this case earn rents equal to $f^{-1}(x^*+c) - p^0$ per day.

⁴ To keep the discussion as simple as possible, we assume that the marginal revenue corresponding to the demand function in Figure 4a is negative immediately to the right of the point C. Formally, this means that $p^{0}f'(p^{0})+f(p^{0})+c > 0$.

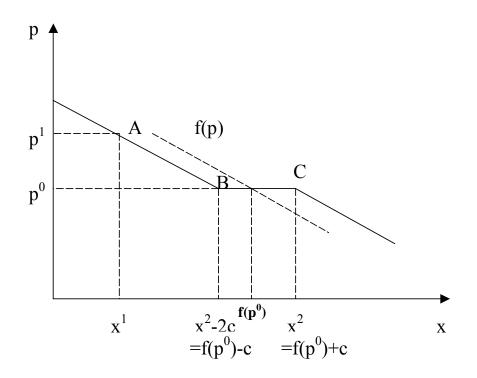


Figure 4a

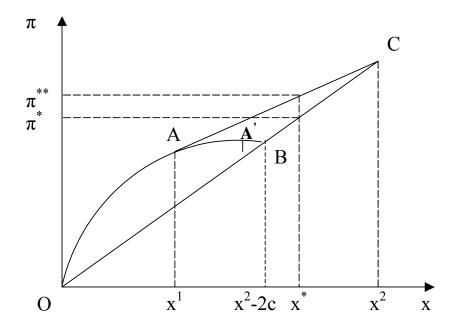


Figure 4b

If the monopolist chooses a socially optimal production profile, its profit will be $\pi^* = p^c x^*$, where p^c is the competitive (and socially optimal) price. Consider first the case where $p^c = p^0$, i.e. $x^* \ge f(p^0) - c$ (as in Figure 4b). In this case the monopolist can increase its average profits per day to π^{**} by producing x^l some days of the year and x^2 on the remaining days, and choosing the number of days with each output level so that average output is x^* (see Figure 4b). The same is true if $p^c > p^0$, as long as $p^c < p^l$, see Figure 4a and 4b. If $p^c \ge p^l$, i.e. $x^* \le x^l$, it is clear from Figure 4b that the monopolist cannot do better than to have a constant production equal to x^* . This latter case will not be discussed any more in the rest of the paper.

Denote the number of days with the high price p^{1} by T. T is determined by

(4)
$$Tx^{1} + (365 - T)x^{2} = X^{*}(=365x^{*})$$

The monopolist's total profit through the year is $365\pi^{**}$ no matter which *T* dates it chooses to have the low production level x^{1} . However, if we introduce a small discount rate through the year, the best strategy is to have the high profit days early and the low profit days late in the year. From Figure 4b it is clear that this means that during the first 365-T days of the year the monopolist will produce x^{2} , and then produce x^{1} on the remaining *T* days. It is clear from (4) that *T* is smaller the larger is the total precipitation X^{*} .

Notice that T > 0 is implied by the inequality in (3). Moreover, T < 365 as long as we disregard the case of $x^* \le x^l$ (or $X^* \le 365x^l$, cf. the discussion above). Notice also that as long as (3) is valid, changes in X^* (and thus in x^*) affect only T, and not x^l and x^2 . This means that if there is some uncertainty regarding X^* in the beginning of the year, this does not necessarily have any consequence for the monopolist's decisions. Assume e.g. that in the beginning of the year X^* is uncertain, but that it for sure will lie in the interval $[X^L, X^H]$. The monopolist then knows (from (4) with X^* replaced by X^L and X^H) that T will be in the interval $[T^L, T^H]$. The optimal outcome will in this case consist of at least T^L high-price days and at least (1 - T^H) low-price days. During the year, the monopolist will obtain more and more information about the total amount of precipitation of the year. In Norway, one will typically have good knowledge of X^* by late November, as most of the relevant precipitation after that date comes as snow and is thus only relevant for power production in the next year. If the monopolist knows for sure what X^* is no later than the date $365 - T^H + T^L$ the initial uncertainty of X^* therefore has no consequence for the monopolist's total profit (for a

negligible interest rate). Consider the stylised case in which the true value of X^* is revealed exactly at the date 365 - $T^H + T^L$. The optimal strategy for the monopolist in this case is to first have 365 - T^H low-price days (producing x^2), and then T^L high-price days (producing x^I). At this point the true value of X^* is revealed, and the remaining period of $T^H - T^L$ days is as before split into low-price and high-price days. The lengths of these two sub-periods depend on the realisation of X^* .

So far, we have assumed that there is no capacity constraint limiting the production the monopolist can have on any day. Assume now that there is such a limit L. The limit is only binding if $L < x^2(=f(p^0)+c)$, which we therefore assume is the case. If this limit is so small that $L < x^*$ the monopolist's optimisation problem is trivial, the monopolist should simply produce at its capacity limit all days of the year. Similarly, if $x^* < L < x^2 - 2c$, it is clear from Figure 3b that the best the monopolist can do is to produce x^* all days of the year. The interesting case is when L - $2c \le L \le x^2$ and $L \ge x^*$. In this case we have a situation similar to the one discussed above. The difference is that the point C in Figure 3a and 3b is now determined by L instead of by x^2 , and therefore lies further to the left. The point B is the same as before. However, it is easy to see from Figure 3b that the point A must lie further to the right the smaller is L. Production on high-price days is therefore higher with a capacity constraint than without, and higher the lower the capacity limit L is. Similarly, the electricity price on high-price days is lower with a capacity constraint than without, and lower the lower the capacity limit L is. Provided $-dx^{1}/dL < 1$ (which seems reasonable although it does not hold for all demand functions), it is clear from (4) (with x^2 replaced by L) that T will be lower the lower is L. Introducing a capacity limit on daily production thus reduces the price on high-price days, and also most likely reduces the number of high-price days.

4. Competitive fringe

In Section 3 we considered the case of a pure monopoly (but with the possibility of electricity imports). A more realistic description of an electricity market is a market with one dominant firm together with a competitive fringe. The production of the fringe may be limited by two possible constraints. One constraint is given by the total precipitation of the year, X^C , corresponding to X^* in the previous sections. The second possible constraint is a capacity limit on how much the fringe can produce per day. Denote this limit by L^C . The simplest (but

not very realistic) case is when this latter limit is always binding, which will be the case if $365L^C < X^C$. When this inequality holds (and operating costs as before are ignored), it is optimal for the fringe to produce L^C each day of the year, no matter what the price is (as long as it is positive). For this case the description of the monopolist's behaviour in Section 3 remains valid, except that f(p) now stands for total domestic demand minus L^C .

The opposite case from the one above is the case where the capacity limit L^{C} is so large that it will never be binding. We shall discuss this case in detail in the present section. In the end of the section we will briefly mention how our results must be modified if the constraint L^{C} is binding for some days of the year.

Using *D* and *C* as superscripts for "dominant firm" and "competitive fringe", respectively, we have (in obvious notation) $X^* = X^D + X^C$. Competitive suppliers will obviously want to use the water reservoir they have (= X^C) to produce electricity on the days when the electricity prices are highest. We shall assume that the fringe always has correct predictions of what the future price will be. If $X^C \ge 365(f(p^0) - c)$, the market price will therefore be p^0 on all days: A higher price on any day cannot be an equilibrium, as all fringe producers would like to produce on these days. With $X^C \ge 365(f(p^0) - c)$, we would thus get excess supply on such days.

The interesting case in when $X^C < 365(f(p^0) - c)$. It is then possible to have $p > p^0$ on some days. Below we give a formal derivation of the optimisation problem of the dominant firm for this case.

At prices above p^0 the demand facing the domestic suppliers (dominant firm and fringe) is $f(p_i) - c$. The price facing domestic suppliers is thus p=g(x) where $g(x)=f^{-1}(x+c)$. On each day, the dominant firm will either produce $x^2 = f(p^0) + c$ at the price p^0 or $x^1 - X^C/T$ at the price $g(x^1)$, where x^1 as before is total domestic production on that day. Notice that for a given total domestic production x^1 on any day, the production of the dominant firm is lower the fewer such low-output/high-price days there are, since the fringe produces all its electricity on these days.

The optimisation problem of the dominant firm is to choose x^{l} and T to solve the following problem:

(5)
$$\max \left[Tx^{1}g(x^{1}) + (365 - T)x^{2}p^{0} \right] - X^{c}g(x^{1})$$

s.t. $Tx^{1} + (365 - T)x^{2} \le X^{*}$

The term in square brackets is total industry profit. The dominant firm's profit is equal to this total profit minus the profit of the fringe, which is $X^C g(x^I)$.

An interior solution of the maximization problem above satisfies

(6)
$$\pi'(x^{1}) \equiv g(x^{1}) + x^{1}g'(x^{1}) = \lambda + \frac{X^{c}}{T}g'(x^{1})$$

(7) $\frac{x^{2}p^{0} - x^{1}g(x^{1})}{x^{2} - x^{1}} = \lambda$

It is useful first to consider the case without a competitive fringe, i.e. $X^{C} = 0$. In this case x^{I} is determined so that the marginal revenue (i.e. the slope of *OAB* at *A* in Figure 4b) is equal to λ , which is equal to the slope of the line *AC* in Figure 4b. Introducing a competitive fringe reduces the r.h.s. of (6), since g' < 0. The equilibrium with a competitive fringe is thus at a point such as *A'* in Figure 3b, where the slope of *OAB* at *A'* is less than the slope of the (not drawn) line *A'C*. Total domestic production x^{I} thus increases with X^{C} , while the price p^{I} on high-price days is declining in X^{C} . From the constraint in (5) it also follows that as X^{C} , and thus x^{I} , goes up, the number of high-price days *T* must also go up for a given value of X^* . A reallocation of some water reservoirs from a monopolist to a competitive fringe (X^{D} down, X^{C} up, $X^* = X^{D} + X^{C}$ unchanged) must therefore increase *T*. If on the other hand X^{C} goes up without X^{D} going down, X^* will increase in both x^{I} and X^* is ambiguous.

Assume now that there is a binding constraint L^{C} on how much the fringe can produce on any day. This implies that the fringe no longer can sell all of its production on the high-price days. The fringe's profit (last term in (5)) is therefore changed from $X^{C}g(x^{1})$ to $TL^{C}g(x^{1}) + (TL^{C} - X^{C})g(x^{1})$. Solving the maximization problem given by (5) with this change gives us

(8)
$$\pi'(x^1) \equiv g(x^1) + x^1 g'(x^1) = \lambda + L^c g'(x^1) + L^c \frac{g(x^1) - p^0}{x^2 - x^1}$$

instead of (6), while (7) is unchanged. The last term in (8) is positive. Moreover, $L^C < X^C/T$, so $L^C g'(x^I) > X^C g'(x^I)/T$. The terms after λ in (8) are therefore larger than the corresponding term in (6). The equilibrium point A' must therefore be further to the left when there is a binding capacity constraint than when there is no such constraint. From the previous discussion we therefore have the following result: Introducing or reducing a capacity limit L^C on fringe production has the effect of increasing the price on high-price days, but also reducing the number of high-price days.

With a capacity limit L^{C} on fringe production, it is no longer obvious that the point A' lies to the right of A in Figure 3b. If

(9)
$$\frac{g(x^1) - p^0}{x^2 - x^1} > -g'(x^1)$$

at the equilibrium point, a comparison of (8) with (6) reveals that the point A' will lie to the left of A. Consider the case of L^C small, so that the equilibrium point A' will be close to A, whatever side of A it is. From Figure 4a we see that the left hand side of (9) at the point A is equal to the slope (measured positively) of the un-drawn line from A to C, while the right hand side of (9) at the point A is the steepness (measured positively) of the line AB at A. Clearly, if the demand function is linear (as in Figure 3a) or convex, the inequality (9) cannot hold. However, if the demand function is concave, this inequality may hold, and it is more likely to hold the lower the trade capacity limit *c* is (since the line from A to C is steeper the lower is c). If the inequality (9) holds at the equilibrium, this means that the introduction of a competitive fringe will increase the price on high-price days. However, the number of high-price days will go down (since a lower x^I and a higher X^* both give a lower value of *T*, cf. the constraint in (5)).

5. Endogenous export/import price and transportation costs

In this and the next Section, we return to the case of a pure monopolist. So far, we have assumed that the international price of electricity is given, and there are no transmission costs of export or import of electricity. We shall modify this in the current Section. We first consider the effects of endogenizing the export/import price.

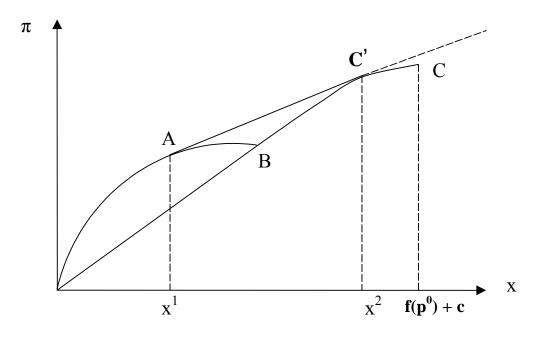


Figure 5

Assume now that the price p^0 is lower the higher are net exports. This means that the horizontal line BC in Figure 4a now instead will be downward sloping. In Figure 4b, the line BC will now be concavely curved instead of straight. If BC is sufficiently flat, i.e. the curvature of BC is modest; there will be no changes in our results. If however BC is somewhat steeper, we will get a situation as described in Figure 5 instead of the situation described in Figure 4b. The only difference is that the production on high-output days, x^2 , is no longer equal to $f(p^0)+c$, but instead determined endogenously by the convex envelope of the curve OABC. All of our results remain valid if $x^* < x^2$, except that the export capacity in the present case is not fully utilized on the high-output days. If $x^* \ge x^2$ (which now is possible even if (3) holds), the monopolist's optimal strategy will simply be to produce x^* all days of the year.

Consider again the case of an exogenous foreign price p^0 . However, assume that there is a transmission cost *t* per unit of electricity exported or imported. Instead of the horizontal line BC in Figure 4a we now get a situation as illustrated in Figure 6a. The corresponding revenue

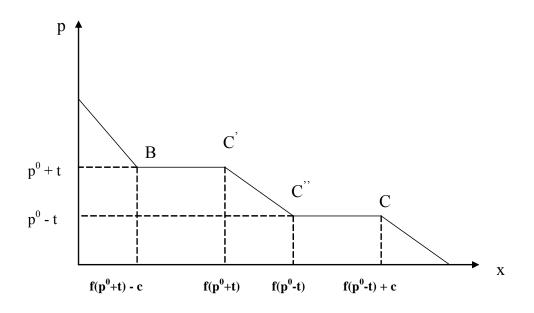


Figure 6a

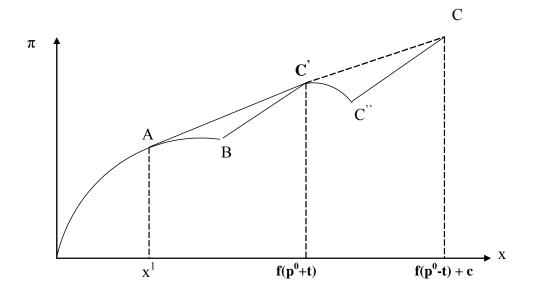


Figure 6b

function is illustrated in Figure 6b.⁵ If *t* is sufficiently small, the results from Section 3 remain valid.⁶ If *t* is sufficiently large, however, as in Figure 6b, the outcome will be different from what we found in Section 3. The outcome will depend on the size of x^* .

Instead of (3) we now assume that

(3')
$$x^* < f(p^0 - t) + c$$

If $x^* < f(p^0+t)$ we have a situation similar to the one discussed in Section 3, except that on high-output days production is now only $f(p^0+t)$. In other words, in this case the monopolist will never export any electricity. If $x^* > f(p^0+t)$, it is clear from Figure 6b that the optimal strategy for the monopolist will be to produce $f(p^0+t)$ on *T* days of the year, and $f(p^0-t)+c$ on the remaining days. The value of *T* is determined in the same manner as in Section 3. In this case there will thus never be any import of electricity.

6. Demand variations over the year

The demand for electricity varies over the days of the year. The most important variation in Norway is the variation in electricity demand for heating, which obviously varies with the outside temperature. The simplest way to model this is to split our year into two periods, "summer" and "winter", with demand functions $f^{S}(p)$ and $f^{W}(p)$. We assume that total reservoirs are not high enough to satisfy total domestic demand and fill the export capacity at the price p^{0} , i.e.

(10)
$$X^* < D^{s} \left[f^{s} \left(p^{0} \right) + c \right] + D^{w} \left[f^{w} \left(p^{0} \right) + c \right]$$

where D^{S} is the number of summer days and D^{W} is the number of winter days. This assumption corresponds to the second inequality in (3).

In a social optimum (and competitive equilibrium) the total water reservoirs would be divided between the two periods so that the electricity price was equal in the two periods. Whether

⁵ To keep the discussion as simple as possible, we assume that the marginal revenue corresponding to the demand function in Figure 6a is negative immediately to the right of the point C'. Formally, this means that $(p^0+t)f'(p^0+t)+f(p^0+t)>0$. If this were not the case, a production level $x \in (f(p^0+t), f(p^0-t))$ could be optimal for the monopolist on some days.

⁶ This will be the case if t is so small that the line going from A to C in Figure 6b lies above the line going from A to C'.

this common summer and winter price is p^0 or higher depends on how large the total reservoirs are.

A monopolist will divide the total reservoirs into summer electricity production X^{S} and winter electricity production X^{W} so that the following optimization problem is solved:

(11)
$$\max D^{s} \pi^{s} \left(\frac{X^{s}}{D^{s}} \right) + D^{w} \pi^{w} \left(\frac{X^{w}}{D^{w}} \right)$$

s.t. $X^{s} + X^{w} \le X^{*}$

where the functions $\pi^{j}(x^{j})$ for j = S, W are the average daily profit functions for the two periods. In this section we let these functions represent the curve *OAC* in Figure 4b.

Solving (11) gives us

$$(12) \qquad \pi^{s} ' (x^{s}) = \pi^{w} ' (x^{w})$$

i.e. marginal profits should be equalized in the two periods.

In each period we will have a curve *OAC* as in Figure 4b. Except by coincidence, the slopes of the lines *AC* will differ between summer and winter. We shall assume that the *AC* slope is highest in the summer: In the Appendix we have shown that a sufficient condition for this to be the case is that the relative difference between winter and summer demand is non-declining in price (i.e. that at any given price, the demand elasticity, measured positively, is lower or equal in the winter than in the summer).

To interpret (12), it is useful to distinguish between three cases:

Case 1: small total reservoirs

In this case reservoirs are so small that output in both of the periods is to the left of point *B* in Figure 4b. Both summer and winter are characterized by prices (and production) being constant throughout each period, and higher than p^0 in both periods. In both periods imports are as high as the transmission capacity allows. Marginal profits are equal in the two periods, cf. (12), implying that prices will be highest in the period with the lowest demand elasticity.

Case 2: medium total reservoirs

In this case average production is somewhere on the line segment AC during the summer, and in the winter at the point on OA where the tangency is equal to the winter AC slope. Marginal profits are thus equalized across periods also in this case, cf. (12). During the summer prices are initially p^0 , but then rise to a higher level later. To begin with during the summer electricity is exported as much as capacity limits allow, while later in the summer electricity is imported as much as capacity allows. During the winter prices are constant, and higher than p^0 . Winter imports are as high as the transmission capacity allows.

Case 3: large total reservoirs

In this case we are somewhere on the line segment AC during both summer and winter. Since the winter AC is flatter than the summer AC, this seems to contradict (12). However, at C the profit function is not differentiable, with the right derivative being lower than the left derivative. The outcome is therefore characterized by being at C during the summer, and somewhere along AC during the winter. The winter situation is therefore in this case just like the summer situation was in case 2. The summer situation is in the present case characterized by a constant price equal to p^0 , a constant production, and electricity being exported as much as capacity limits allow.

7. Concluding remarks

Previous literature (as discussed in the Introduction) has demonstrated that we should expect the development of electricity prices over the year to be different in a non-competitive market than under perfect competition. In a situation where hydropower plays a dominant role, this difference is explained by the demand function being non-stationary over the year. In this paper we have argued that there may be a difference between the non-competitive and the competitive outcome even if the demand function is stationary.

A possible objection against our model is that there are very few countries or regions that rely completely on hydropower plus exported electricity. As mentioned in Section 4, however, the demand function we have used may be interpreted as total demand minus electricity production from other sources, which may include both nuclear and thermal electricity. As

long as the supply of these electricity sources is given by a supply function that is increasing in the electricity price, our analysis covers this more general case.

In our analysis the possibility of electricity import and export, with a capacity limit on trade, played a crucial role. However, this modelling of trade can be given a different interpretation. Assume there are no import or export possibilities. Moreover, assume that for some of the electricity sources other than hydropower, short-run supply is not given by an upward sloping supply curve, but by an inverse L supply function. The horizontal part of the inverse L is short-run unit costs, while the vertical part represents a capacity limit, which is given in the short run. We can interpret our model as describing this case, with p^0 representing the unit cost, 2c representing the capacity limit, and $f(p)+c \equiv F(p)$ representing total demand minus the supply from producers that have a standard upward sloping supply curve. Except for the discussion in Section 5, all of our results are valid also for such an electricity market.

It should be clear from the discussion above that our analysis and results are valid also for regions and countries where hydropower is not as dominant as in e.g. Brazil, New Zealand or Norway.

References

Borenstein, S., Bushnell, J. B. and Wolak, F. A. (2002): "Measuring market inefficiencies in California's restructured wholesale electricity market," *American Economic Review* 92(5), 1376-1405.

Bushnell, J (2003): A mixed complementarity model of hydro – thermal electricity competition in the Western U.S., *Operations Research* 2003, 51(1) January-February

Crampes, C. and M. Moreaux (2001): "Water resource and power generation," *International Journal of Industrial Organization* 19, 975-997.

Edwards, B. K. (2003): *The economics of hydroelectric power*, Cheltenham, UK / Northampton, MA, USA: Edward Elgar.

Johnsen, T. A. (2001): "Hydropower generation and storage, transmission constraints and market power," *Utilities Policy* 10, 63-73.

Appendix: The effect of a positive demand shift

Consider a demand increase that has the property that the relative increase in demand is nondeclining in price. Notice that both a multiplicative demand increase and a constant positive shift have this property. To see what happens when demand increases in this way, consider first the hypothetical case of a multiplicative increase both in demand and in trade capacity c. Clearly, this would simply blow up all curves in Figure 4b proportionally, leaving all slopes unchanged. In particular, the slope AC would remain unchanged. The actual demand increase we are considering differs from this hypothetical change in two ways. First, c remains unchanged. But this means that AC must be flatter than it was for the hypothetical change. Second, if demand increases relatively more for high than for low prices (i.e. more the further to the left in Figure 3b we are), the derivative of the profit function OAB must be smaller at any given value of x than if the demand change was proportional. This will make the line AC even flatter. It is thus clear that a demand increase of the type assumed must make the line AC in Figure 4b less steep.

NOTE DI LAVORO DELLA FONDAZIONE ENI ENRICO MATTEI

Fondazione Eni Enrico Mattei Working Paper Series

Our Note di Lavoro are available on the Internet at the following addresses: http://www.feem.it/Feem/Pub/Publications/WPapers/default.html http://www.ssrn.com/link/feem.html

NOTE DI LAVORO PUBLISHED IN 2003

PRIV	1.2003	Gabriella CHIESA and Giovanna NICODANO: Privatization and Financial Market Development: Theoretical
		<u>Issues</u>
PRIV	2.2003	Ibolya SCHINDELE: Theory of Privatization in Eastern Europe: Literature Review
PRIV	3.2003	Wietze LISE, Claudia KEMFERT and Richard S.J. TOL: Strategic Action in the Liberalised German Electricity
a. n. (Market
CLIM	4.2003	Laura MARSILIANI and Thomas I. RENSTRÖM: Environmental Policy and Capital Movements: The Role of
		Government Commitment
KNOW	5.2003	Reyer GERLAGH: Induced Technological Change under Technological Competition
ETA	6.2003	Efrem CASTELNUOVO: Squeezing the Interest Rate Smoothing Weight with a Hybrid Expectations Model
SIEV	7.2003	Anna ALBERINI, Alberto LONGO, Stefania TONIN, Francesco TROMBETTA and Margherita TURVANI: The
		Role of Liability, Regulation and Economic Incentives in Brownfield Remediation and Redevelopment:
	0.000	Evidence from Surveys of Developers
NRM	8.2003	Elissaios PAPYRAKIS and Reyer GERLAGH: <u>Natural Resources: A Blessing or a Curse?</u>
CLIM	9.2003	A. CAPARRÓS, JC. PEREAU and T. TAZDAÏT: North-South Climate Change Negotiations: a Sequential Game
WNOW	10 0000	with Asymmetric Information
KNOW	10.2003	Giorgio BRUNELLO and Daniele CHECCHI: School Quality and Family Background in Italy
CLIM	11.2003	Efrem CASTELNUOVO and Marzio GALEOTTI: Learning By Doing vs Learning By Researching in a Model of
WNOW	12 2002	<u>Climate Change Policy Analysis</u>
KNOW	12.2003	Carole MAIGNAN, Gianmarco OTTAVIANO and Dino PINELLI (eds.): Economic Growth, Innovation, Cultural
WNOW	12 2002	Diversity: What are we all talking about? A critical survey of the state-of-the-art
KNOW	13.2003	Carole MAIGNAN, Gianmarco OTTAVIANO, Dino PINELLI and Francesco RULLANI (lix): Bio-Ecological
WNOW	14 2002	Diversity vs. Socio-Economic Diversity. A Comparison of Existing Measures
KNOW	14.2003	Maddy JANSSENS and Chris STEYAERT (lix): Theories of Diversity within Organisation Studies: Debates and
WNOW	15 2002	Future Trajectories
KNOW	15.2003	Tuzin BAYCAN LEVENT, Enno MASUREL and Peter NIJKAMP (lix): Diversity in Entrepreneurship: Ethnic and
WNOW	16 2002	Female Roles in Urban Economic Life
KNOW	16.2003	Alexandra BITUSIKOVA (lix): Post-Communist City on its Way from Grey to Colourful: The Case Study from
KNOW	17 2002	<u>Slovakia</u>
KNOW	17.2003	Billy E. VAUGHN and Katarina MLEKOV (lix): <u>A Stage Model of Developing an Inclusive Community</u>
KNOW	18.2003	Selma van LONDEN and Arie de RUIJTER (lix): Managing Diversity in a Glocalizing World
Coalition	19.2003	Saucia CUDDADINI, On the Stability of Historichics in Comes with Externalities
Theory Network	19.2005	Sergio CURRARINI: On the Stability of Hierarchies in Games with Externalities
PRIV	20.2003	Giacomo CALZOLARI and Alessandro PAVAN (lx): Monopoly with Resale
PRIV	20.2003	Claudio MEZZETTI (lx): Auction Design with Interdependent Valuations: The Generalized Revelation
FKIV	21.2003	Principle, Efficiency, Full Surplus Extraction and Information Acquisition
PRIV	22.2003	Marco LiCalzi and Alessandro PAVAN (lx): Tilting the Supply Schedule to Enhance Competition in Uniform-
FKIV	22.2003	Price Auctions
PRIV	23.2003	David ETTINGER (lx): Bidding among Friends and Enemies
PRIV	23.2003	Hannu VARTIAINEN (lx): Auction Design without Commitment
PRIV	24.2003	Matti KELOHARJU, Kjell G. NYBORG and Kristian RYDOVIST (lx): Strategic Behavior and Underpricing in
I KI V	25.2005	Uniform Price Auctions: Evidence from Finnish Treasury Auctions
PRIV	26.2003	Christine A. PARLOUR and Uday RAJAN (lx): <u>Rationing in IPOs</u>
PRIV	27.2003	<i>Kiell G. NYBORG and Ilya A. STREBULAEV</i> (Ix): <u>Multiple Unit Auctions and Short Squeezes</u>
PRIV	28.2003	Anders LUNANDER and Jan-Eric NILSSON (1x): Taking the Lab to the Field: Experimental Tests of Alternative
I KI V	28.2005	Mechanisms to Procure Multiple Contracts
PRIV	29.2003	TangaMcDANIEL and Karsten NEUHOFF (lx): Use of Long-term Auctions for Network Investment
PRIV	30.2003	<i>Emiel MAASLAND and Sander ONDERSTAL</i> (1x): Auctions with Financial Externalities
ETA	31.2003	Michael FINUS and Bianca RUNDSHAGEN: <u>A Non-cooperative Foundation of Core-Stability in Positive</u>
L 1 / 1	51.2005	Externality NTU-Coalition Games
KNOW	32.2003	Michele MORETTO: Competition and Irreversible Investments under Uncertainty_
PRIV	33.2003	Philippe QUIRION: <u>Relative Quotas: Correct Answer to Uncertainty or Case of Regulatory Capture?</u>
KNOW	34.2003	Giuseppe MEDA, Claudio PIGA and Donald SIEGEL: On the Relationship between R&D and Productivity: A
	51.2005	Treatment Effect Analysis
ETA	35.2003	Alessandra DEL BOCA, Marzio GALEOTTI and Paola ROTA: Non-convexities in the Adjustment of Different
		Capital Inputs: A Firm-level Investigation

GG	36.2003	Matthieu GLACHANT: Voluntary Agreements under Endogenous Legislative Threats
PRIV	37.2003	Narjess BOUBAKRI, Jean-Claude COSSET and Omrane GUEDHAMI: Postprivatization Corporate
		Governance: the Role of Ownership Structure and Investor Protection
CLIM	38.2003	Rolf GOLOMBEK and Michael HOEL: Climate Policy under Technology Spillovers
KNOW	39.2003	Slim BEN YOUSSEF: Transboundary Pollution, R&D Spillovers and International Trade
CTN	40.2003	Carlo CARRARO and Carmen MARCHIORI: Endogenous Strategic Issue Linkage in International Negotiations
KNOW	41.2003	Sonia OREFFICE: Abortion and Female Power in the Household: Evidence from Labor Supply
KNOW	42.2003	Timo GOESCHL and Timothy SWANSON: On Biology and Technology: The Economics of Managing
		Biotechnologies
ETA	43.2003	Giorgio BUSETTI and Matteo MANERA: STAR-GARCH Models for Stock Market Interactions in the Pacific
		Basin Region, Japan and US
CLIM	44.2003	Katrin MILLOCK and Céline NAUGES: The French Tax on Air Pollution: Some Preliminary Results on its
		Effectiveness
PRIV	45.2003	Bernardo BORTOLOTTI and Paolo PINOTTI: The Political Economy of Privatization
SIEV	46.2003	Elbert DIJKGRAAF and Herman R.J. VOLLEBERGH: Burn or Bury? A Social Cost Comparison of Final Waste
		Disposal Methods
ETA	47.2003	Jens HORBACH: Employment and Innovations in the Environmental Sector: Determinants and Econometrical
		Results for Germany
CLIM	48.2003	Lori SNYDER, Nolan MILLER and Robert STAVINS: The Effects of Environmental Regulation on Technology
		Diffusion: The Case of Chlorine Manufacturing
CLIM	49.2003	Lori SNYDER, Robert STAVINS and Alexander F. WAGNER: Private Options to Use Public Goods. Exploiting
		Revealed Preferences to Estimate Environmental Benefits
CTN	50.2003	László Á. KÓCZY and Luc LAUWERS (lxi): The Minimal Dominant Set is a Non-Empty Core-Extension
CTN	51.2003	Matthew O. JACKSON (lxi): Allocation Rules for Network Games
CTN	52.2003	Ana MAULEON and Vincent VANNETELBOSCH (lxi): Farsightedness and Cautiousness in Coalition Formation
CTN	53.2003	Fernando VEGA-REDONDO (lxi): Building Up Social Capital in a Changing World: a network approach
CTN	54.2003	Matthew HAAG and Roger LAGUNOFF (lxi): On the Size and Structure of Group Cooperation
CTN	55.2003	Taiji FURUSAWA and Hideo KONISHI (lxi): Free Trade Networks
CTN	56.2003	Halis Murat YILDIZ (lxi): National Versus International Mergers and Trade Liberalization
CTN	57.2003	Santiago RUBIO and Alistair ULPH (lxi): An Infinite-Horizon Model of Dynamic Membership of International
		Environmental Agreements
KNOW	58.2003	Carole MAIGNAN, Dino PINELLI and Gianmarco I.P. OTTAVIANO: ICT, Clusters and Regional Cohesion: A
		Summary of Theoretical and Empirical Research
KNOW	59.2003	Giorgio BELLETTINI and Gianmarco I.P. OTTAVIANO: Special Interests and Technological Change
ETA	60.2003	Ronnie SCHÖB: The Double Dividend Hypothesis of Environmental Taxes: A Survey
CLIM	61.2003	Michael FINUS, Ekko van IERLAND and Robert DELLINK: Stability of Climate Coalitions in a Cartel
~ ~		Formation Game
GG	62.2003	Michael FINUS and Bianca RUNDSHAGEN: How the Rules of Coalition Formation Affect Stability of
ares /	(2.2002	International Environmental Agreements
SIEV	63.2003	Alberto PETRUCCI: Taxing Land Rent in an Open Economy
CLIM	64.2003	Joseph E. ALDY, Scott BARRETT and Robert N. STAVINS: Thirteen Plus One: A Comparison of Global Climate
ares /	(5.0000	Policy Architectures
SIEV	65.2003	Edi DEFRANCESCO: The Beginning of Organic Fish Farming in Italy
SIEV	66.2003	Klaus CONRAD: Price Competition and Product Differentiation when Consumers Care for the Environment
SIEV	67.2003	Paulo A.L.D. NUNES, Luca ROSSETTO, Arianne DE BLAEIJ: Monetary Value Assessment of Clam Fishing
a na	(0.000	Management Practices in the Venice Lagoon: Results from a Stated Choice Exercise
CLIM	68.2003	ZhongXiang ZHANG: Open Trade with the U.S. Without Compromising Canada's Ability to Comply with its
WNOW	(0.2002	Kyoto Target
KNOW	69.2003	David FRANTZ (lix): Lorenzo Market between Diversity and Mutation
KNOW	70.2003	Ercole SORI (lix): <u>Mapping Diversity in Social History</u>
KNOW	71.2003	Ljiljana DERU SIMIC (lxii): What is Specific about Art/Cultural Projects?
KNOW	72.2003	Natalya V. TARANOVA (lxii): The Role of the City in Fostering Intergroup Communication in a Multicultural
WEAR	73 2 002	Environment: Saint-Petersburg's Case
KNOW	73.2003	Kristine CRANE (lxii): The City as an Arena for the Expression of Multiple Identities in the Age of
KNOW	74 2002	<u>Globalisation and Migration</u> Kazuma MATOBA (lxii): <u>Glocal Dialogue- Transformation through Transcultural Communication</u>
KNOW	74.2003	<i>Catarina REIS OLIVEIRA</i> (Ixii): Immigrants' Entrepreneurial Opportunities: The Case of the Chinese in
KNOW	75.2003	Portugal
KNOW	76.2003	<u>Portugal</u> Sandra WALLMAN (lxii): The Diversity of Diversity - towards a typology of urban systems
KNOW	77.2003	Richard PEARCE (lxii): A Biologist's View of Individual Cultural Identity for the Study of Cities
		Vincent MERK (lxii): Communication Across Cultures: from Cultural Awareness to Reconciliation of the
KNOW	78.2003	
KNOW	79.2003	<u>Dilemmas</u> Giorgio BELLETTINI, Carlotta BERTI CERONI and Gianmarco I.P.OTTAVIANO: Child Labor and Resistance
KINO W	19.2003	to Change
ETA	80.2003	to Change Michele MORETTO, Paolo M. PANTEGHINI and Carlo SCARPA: Investment Size and Firm's Value under
1.1.1	00.2005	Profit Sharing Regulation
		<u></u>

IEM	81.2003	Alessandro LANZA, Matteo MANERA and Massimo GIOVANNINI: Oil and Product Dynamics in International Petroleum Markets
CLIM	82.2003	Y. Hossein FARZIN and Jinhua ZHAO: Pollution Abatement Investment When Firms Lobby Against
CLIM	83.2003	Environmental Regulation Giuseppe DI VITA: Is the Discount Rate Relevant in Explaining the Environmental Kuznets Curve?
CLIM	84.2003	Reyer GERLAGH and Wietze LISE: Induced Technological Change Under Carbon Taxes
NRM	85.2003	Rinaldo BRAU, Alessandro LANZA and Francesco PIGLIARU: How Fast are the Tourism Countries Growing?
INIXIVI	05.2005	The cross-country evidence
KNOW	86.2003	<i>Elena BELLINI, Gianmarco I.P. OTTAVIANO and Dino PINELLI:</i> <u>The ICT Revolution: opportunities and risks</u> for the Mezzogiorno
SIEV	87.2003	Lucas BRETSCGHER and Sjak SMULDERS: Sustainability and Substitution of Exhaustible Natural Resources.
		How resource prices affect long-term R&D investments
CLIM	88.2003	Johan EYCKMANS and Michael FINUS: New Roads to International Environmental Agreements: The Case of
CL D (<u>Global Warming</u>
CLIM	89.2003	Marzio GALEOTTI: Economic Development and Environmental Protection
CLIM	90.2003	Marzio GALEOTTI: Environment and Economic Growth: Is Technical Change the Key to Decoupling?
CLIM	91.2003	Marzio GALEOTTI and Barbara BUCHNER: Climate Policy and Economic Growth in Developing Countries
IEM	92.2003	A. MARKANDYA, A. GOLUB and E. STRUKOVA: The Influence of Climate Change Considerations on Energy
		Policy: The Case of Russia
ETA	93.2003	Andrea BELTRATTI: Socially Responsible Investment in General Equilibrium
CTN	94.2003	Parkash CHANDER: The γ-Core and Coalition Formation
IEM	95.2003	Matteo MANERA and Angelo MARZULLO: Modelling the Load Curve of Aggregate Electricity Consumption
		Using Principal Components
IEM	96.2003	Alessandro LANZA, Matteo MANERA, Margherita GRASSO and Massimo GIOVANNINI: Long-run Models of
		Oil Stock Prices
CTN	97.2003	Steven J. BRAMS, Michael A. JONES, and D. Marc KILGOUR: Forming Stable Coalitions: The Process
		Matters
KNOW	98.2003	John CROWLEY, Marie-Cecile NAVES (lxiii): Anti-Racist Policies in France. From Ideological and Historical
		Schemes to Socio-Political Realities
KNOW	99.2003	Richard THOMPSON FORD (lxiii): Cultural Rights and Civic Virtue
KNOW	100.2003	Alaknanda PATEL (Ixiii): Cultural Diversity and Conflict in Multicultural Cities
KNOW	101.2003	David MAY (lxiii): The Struggle of Becoming Established in a Deprived Inner-City Neighbourhood
KNOW	102.2003	Sébastien ARCAND, Danielle JUTEAU, Sirma BILGE, and Francine LEMIRE (lxiii) : Municipal Reform on the
		Island of Montreal: Tensions Between Two Majority Groups in a Multicultural City
CLIM	103.2003	Barbara BUCHNER and Carlo CARRARO: China and the Evolution of the Present Climate Regime
CLIM	104.2003	Barbara BUCHNER and Carlo CARRARO: Emissions Trading Regimes and Incentives to Participate in
		International Climate Agreements
CLIM	105.2003	Anil MARKANDYA and Dirk T.G. RÜBBELKE: Ancillary Benefits of Climate Policy
NRM	106.2003	Anne Sophie CRÉPIN (lxiv): Management Challenges for Multiple-Species Boreal Forests
NRM	107.2003	Anne Sophie CRÉPIN (lxiv): Threshold Effects in Coral Reef Fisheries
SIEV	108.2003	Sara ANIYAR (lxiv): Estimating the Value of Oil Capital in a Small Open Economy: The Venezuela's Example
SIEV	109.2003	Kenneth ARROW, Partha DASGUPTA and Karl-Göran MÄLER(lxiv): Evaluating Projects and Assessing
		Sustainable Development in Imperfect Economies
NRM	110.2003	Anastasios XEPAPADEAS and Catarina ROSETA-PALMA(lxiv): Instabilities and Robust Control in Fisheries
NRM	111.2003	Charles PERRINGS and Brian WALKER (lxiv): Conservation and Optimal Use of Rangelands
ETA	112.2003	Jack GOODY (lxiv): Globalisation, Population and Ecology
CTN	113.2003	Carlo CARRARO, Carmen MARCHIORI and Sonia OREFFICE: Endogenous Minimum Participation in
		International Environmental Treaties
CTN	114.2003	Guillaume HAERINGER and Myrna WOODERS: Decentralized Job Matching
CTN	115.2003	Hideo KONISHI and M. Utku UNVER: Credible Group Stability in Multi-Partner Matching Problems
CTN	116.2003	Somdeb LAHIRI: Stable Matchings for the Room-Mates Problem
CTN	117.2003	Somdeb LAHIRI: Stable Matchings for a Generalized Marriage Problem
CTN	118.2003	Marita LAUKKANEN: Transboundary Fisheries Management under Implementation Uncertainty
CTN	119.2003	Edward CARTWRIGHT and Myrna WOODERS: Social Conformity and Bounded Rationality in Arbitrary
		Games with Incomplete Information: Some First Results
CTN	120.2003	Gianluigi VERNASCA: Dynamic Price Competition with Price Adjustment Costs and Product Differentiation
CTN	121.2003	Myrna WOODERS, Edward CARTWRIGHT and Reinhard SELTEN: Social Conformity in Games with Many
		Players
CTN	122.2003	Edward CARTWRIGHT and Myrna WOODERS: On Equilibrium in Pure Strategies in Games with Many Players
CTN	123.2003	Edward CARTWRIGHT and Myrna WOODERS: Conformity and Bounded Rationality in Games with Many
		Players
	1000	Carlo CARRARO, Alessandro LANZA and Valeria PAPPONETTI: <u>One Thousand Working Papers</u>

NOTE DI LAVORO PUBLISHED IN 2004

IEM	1.2004	Anil MARKANDYA, Suzette PEDROSO and Alexander GOLUB: Empirical Analysis of National Income and So2 Emissions in Selected European Countries
ETA	2.2004	Masahisa FUJITA and Shlomo WEBER: Strategic Immigration Policies and Welfare in Heterogeneous Countries
PRA	3.2004	Adolfo DI CARLUCCIO, Giovanni FERRI, Cecilia FRALE and Ottavio RICCHI: Do Privatizations Boost Household Shareholding? Evidence from Italy
ETA	4.2004	Victor GINSBURGH and Shlomo WEBER: Languages Disenfranchisement in the European Union
ETA	5.2004	Romano PIRAS: Growth, Congestion of Public Goods, and Second-Best Optimal Policy
CCMP	6.2004	Herman R.J. VOLLEBERGH: Lessons from the Polder: Is Dutch CO2-Taxation Optimal
PRA	7.2004	Sandro BRUSCO, Giuseppe LOPOMO and S. VISWANATHAN (lxv): Merger Mechanisms
PRA	8.2004	Wolfgang AUSSENEGG, Pegaret PICHLER and Alex STOMPER (lxv): IPO Pricing with Bookbuilding, and a When-Issued Market
PRA	9.2004	Pegaret PICHLER and Alex STOMPER (lxv): Primary Market Design: Direct Mechanisms and Markets
PRA	10.2004	<i>Florian ENGLMAIER, Pablo GUILLEN, Loreto LLORENTE, Sander ONDERSTAL and Rupert SAUSGRUBER</i> (lxv): The Chopstick Auction: A Study of the Exposure Problem in Multi-Unit Auctions
PRA	11.2004	<i>Bjarne BRENDSTRUP and Harry J. PAARSCH</i> (lxv): <u>Nonparametric Identification and Estimation of Multi-</u> <u>Unit, Sequential, Oral, Ascending-Price Auctions With Asymmetric Bidders</u>
PRA	12.2004	Ohad KADAN (lxv): Equilibrium in the Two Player, k-Double Auction with Affiliated Private Values
PRA	13.2004	Maarten C.W. JANSSEN (lxv): Auctions as Coordination Devices
PRA PRA	14.2004 15.2004	<i>Gadi FIBICH, Arieh GAVIOUS and Aner SELA</i> (lxv): <u>All-Pay Auctions with Weakly Risk-Averse Buyers</u> <i>Orly SADE, Charles SCHNITZLEIN and Jaime F. ZENDER</i> (lxv): <u>Competition and Cooperation in Divisible</u>
		Good Auctions: An Experimental Examination
PRA	16.2004	Marta STRYSZOWSKA (lxv): Late and Multiple Bidding in Competing Second Price Internet Auctions
CCMP	17.2004 18.2004	Slim Ben YOUSSEF: <u>R&D in Cleaner Technology and International Trade</u>
NRM	18.2004	Angelo ANTOCI, Simone BORGHESI and Paolo RUSSU (lxvi): Biodiversity and Economic Growth: Stabilization Versus Preservation of the Ecological Dynamics
SIEV	19.2004	Anna ALBERINI, Paolo ROSATO, Alberto LONGO and Valentina ZANATTA: Information and Willingness to
		Pay in a Contingent Valuation Study: The Value of S. Erasmo in the Lagoon of Venice
NRM	20.2004	Guido CANDELA and Roberto CELLINI (lxvii): Investment in Tourism Market: A Dynamic Model of Differentiated Oligopoly
NRM	21.2004	Jacqueline M. HAMILTON (lxvii): Climate and the Destination Choice of German Tourists
NRM	22.2004	Javier Rey-MAQUIEIRA PALMER, Javier LOZANO IBÁÑEZ and Carlos Mario GÓMEZ GÓMEZ (lxvii): Land, Environmental Externalities and Tourism Development
NRM	23.2004	Pius ODUNGA and Henk FOLMER (lxvii): Profiling Tourists for Balanced Utilization of Tourism-Based Resources in Kenya
NRM	24.2004	Jean-Jacques NOWAK, Mondher SAHLI and Pasquale M. SGRO (lxvii): Tourism, Trade and Domestic Welfare
NRM	25.2004	Riaz SHAREEF (lxvii): Country Risk Ratings of Small Island Tourism Economies
NRM	26.2004	Juan Luis EUGENIO-MARTÍN, Noelia MARTÍN MORALES and Riccardo SCARPA (lxvii): Tourism and
		Economic Growth in Latin American Countries: A Panel Data Approach
NRM	27.2004	<i>Raúl Hernández MARTÍN</i> (lxvii): <u>Impact of Tourism Consumption on GDP. The Role of Imports</u> <i>Nicoletta FERRO:</i> Cross-Country Ethical Dilemmas in Business: A Descriptive Framework
CSRM	28.2004	· · · · ·
NRM	29.2004	Marian WEBER (lxvi): Assessing the Effectiveness of Tradable Landuse Rights for Biodiversity Conservation: an Application to Canada's Boreal Mixedwood Forest
NRM	30.2004	<i>Trond BJORNDAL, Phoebe KOUNDOURI and Sean PASCOE</i> (lxvi): <u>Output Substitution in Multi-Species</u> <u>Trawl Fisheries: Implications for Quota Setting</u>
CCMP	31.2004	Marzio GALEOTTI, Alessandra GORIA, Paolo MOMBRINI and Evi SPANTIDAKI: Weather Impacts on
CCMP	32.2004	Natural, Social and Economic Systems (WISE) Part I: Sectoral Analysis of Climate Impacts in Italy Marzio GALEOTTI, Alessandra GORIA, Paolo MOMBRINI and Evi SPANTIDAKI: Weather Impacts on
ceim		Natural, Social and Economic Systems (WISE) Part II: Individual Perception of Climate Extremes in Italy
CTN	33.2004	Wilson PEREZ: Divide and Conquer: Noisy Communication in Networks, Power, and Wealth Distribution
KTHC	34.2004	<i>Gianmarco I.P. OTTAVIANO and Giovanni PERI</i> (lxviii): <u>The Economic Value of Cultural Diversity: Evidence</u> from US Cities
KTHC	35.2004	Linda CHAIB (lxviii): Immigration and Local Urban Participatory Democracy: A Boston-Paris Comparison
KTHC	36.2004	Franca ECKERT COEN and Claudio ROSSI (lxviii): Foreigners, Immigrants, Host Cities: The Policies of
КТНС	37.2004	Multi-Ethnicity in Rome. Reading Governance in a Local Context Kristine CRANE (lxviii): Governing Migration: Immigrant Groups' Strategies in Three Italian Cities – Rome,
КТНС	38.2004	<u>Naples and Bari</u> <i>Kiflemariam HAMDE</i> (lxviii): Mind in Africa, Body in Europe: The Struggle for Maintaining and Transforming
		Cultural Identity - A Note from the Experience of Eritrean Immigrants in Stockholm
ETA	39.2004	Alberto CAVALIERE: Price Competition with Information Disparities in a Vertically Differentiated Duopoly
PRA	40.2004	Andrea BIGANO and Stef PROOST: The Opening of the European Electricity Market and Environmental Policy:
	41 600 -	Does the Degree of Competition Matter?
CCMP	41.2004	Micheal FINUS (lxix): International Cooperation to Resolve International Pollution Problems

KTHC	42.2004	Francesco CRESPI: Notes on the Determinants of Innovation: A Multi-Perspective Analysis
CTN	43.2004	Sergio CURRARINI and Marco MARINI: Coalition Formation in Games without Synergies
CTN	44.2004	Marc ESCRIHUELA-VILLAR: Cartel Sustainability and Cartel Stability
NRM	45.2004	Sebastian BERVOETS and Nicolas GRAVEL (lxvi): <u>Appraising Diversity with an Ordinal Notion of Similarity:</u> An Axiomatic Approach
NRM	46.2004	Signe ANTHON and Bo JELLESMARK THORSEN (lxvi): Optimal Afforestation Contracts with Asymmetric Information on Private Environmental Benefits
NRM	47.2004	John MBURU (lxvi): Wildlife Conservation and Management in Kenya: Towards a Co-management Approach
NRM	48.2004	<i>Ekin BIROL, Ágnes GYOVAI and Melinda SMALE</i> (lxvi): <u>Using a Choice Experiment to Value Agricultural</u> <u>Biodiversity on Hungarian Small Farms: Agri-Environmental Policies in a Transition al Economy</u>
CCMP	49.2004	<i>Gernot KLEPPER and Sonja PETERSON:</i> <u>The EU Emissions Trading Scheme. Allowance Prices, Trade Flows,</u> <u>Competitiveness Effects</u>
GG	50.2004	Scott BARRETT and Michael HOEL: Optimal Disease Eradication
CTN	51.2004	<i>Dinko DIMITROV, Peter BORM, Ruud HENDRICKX and Shao CHIN SUNG:</i> <u>Simple Priorities and Core</u> <u>Stability in Hedonic Games</u>
SIEV	52.2004	Francesco RICCI: Channels of Transmission of Environmental Policy to Economic Growth: A Survey of the Theory
SIEV	53.2004	Anna ALBERINI, Maureen CROPPER, Alan KRUPNICK and Nathalie B. SIMON: Willingness to Pay for Mortality Risk Reductions: Does Latency Matter?
NRM	54.2004	<i>Ingo BRÄUER and Rainer MARGGRAF</i> (lxvi): <u>Valuation of Ecosystem Services Provided by Biodiversity</u> Conservation: An Integrated Hydrological and Economic Model to Value the Enhanced Nitrogen Retention in
		Renaturated Streams
NRM	55.2004	<i>Timo GOESCHL and Tun LIN</i> (lxvi): <u>Biodiversity Conservation on Private Lands: Information Problems and</u> <u>Regulatory Choices</u>
NRM	56.2004	Tom DEDEURWAERDERE (lxvi): Bioprospection: From the Economics of Contracts to Reflexive Governance
CCMP	57.2004	Katrin REHDANZ and David MADDISON: The Amenity Value of Climate to German Households
ССМР	58.2004	Koen SMEKENS and Bob VAN DER ZWAAN: Environmental Externalities of Geological Carbon Sequestration Effects on Energy Scenarios
NRM	59.2004	Valentina BOSETTI, Mariaester CASSINELLI and Alessandro LANZA (lxvii): Using Data Envelopment Analysis to Evaluate Environmentally Conscious Tourism Management
NRM	60.2004	<i>Timo GOESCHL and Danilo CAMARGO IGLIORI</i> (lxvi): <u>Property Rights Conservation and Development: An</u> Analysis of Extractive Reserves in the Brazilian Amazon
ССМР	61.2004	Barbara BUCHNER and Carlo CARRARO: Economic and Environmental Effectiveness of a Technology-based Climate Protocol
NRM	62.2004	Elissaios PAPYRAKIS and Reyer GERLAGH: Resource-Abundance and Economic Growth in the U.S.
NRM	63.2004	<i>Györgyi BELA, György PATAKI, Melinda SMALE and Mariann HAJDÚ</i> (lxvi): <u>Conserving Crop Genetic</u> Resources on Smallholder Farms in Hungary: Institutional Analysis
NRM	64.2004	E.C.M. RUIJGROK and E.E.M. NILLESEN (lxvi): <u>The Socio-Economic Value of Natural Riverbanks in the</u> Netherlands
NRM	65.2004	<i>E.C.M. RUIJGROK</i> (lxvi): <u>Reducing Acidification: The Benefits of Increased Nature Quality. Investigating the</u> <u>Possibilities of the Contingent Valuation Method</u>
ETA	66.2004	Giannis VARDAS and Anastasios XEPAPADEAS: Uncertainty Aversion, Robust Control and Asset Holdings
GG	67.2004	Anastasios XEPAPADEAS and Constadina PASSA: Participation in and Compliance with Public Voluntary Environmental Programs: An Evolutionary Approach
GG	68.2004	Michael FINUS: Modesty Pays: Sometimes!
NRM	69.2004	<i>Trond BJØRNDAL and Ana BRASÃO</i> : <u>The Northern Atlantic Bluefin Tuna Fisheries</u> : Management and Policy Implications
CTN	70.2004	Alejandro CAPARRÓS, Abdelhakim HAMMOUDI and Tarik TAZDAÏT: On Coalition Formation with Heterogeneous Agents
IEM	71.2004	Massimo GIOVANNINI, Margherita GRASSO, Alessandro LANZA and Matteo MANERA: Conditional Correlations in the Returns on Oil Companies Stock Prices and Their Determinants
IEM	72.2004	Alessandro LANZA, Matteo MANERA and Michael MCALEER: Modelling Dynamic Conditional Correlations in WTI Oil Forward and Futures Returns
SIEV	73.2004	Margarita GENIUS and Elisabetta STRAZZERA: The Copula Approach to Sample Selection Modelling: An Application to the Recreational Value of Forests
ССМР	74.2004	Rob DELLINK and Ekko van IERLAND: Pollution Abatement in the Netherlands: A Dynamic Applied General Equilibrium Assessment
ETA	75.2004	Rosella LEVAGGI and Michele MORETTO: Investment in Hospital Care Technology under Different Purchasing Rules: A Real Option Approach
CTN	76.2004	Salvador BARBERÀ and Matthew O. JACKSON (lxx): On the Weights of Nations: Assigning Voting Weights in a Heterogeneous Union
CTN	77.2004	Àlex ARENAS, Antonio CABRALES, Albert DÍAZ-GUILERA, Roger GUIMERÀ and Fernando VEGA-
CTN	70 2004	REDONDO (lxx): Optimal Information Transmission in Organizations: Search and Congestion
CTN	78.2004	Francis BLOCH and Armando GOMES (lxx): Contracting with Externalities and Outside Options

CTN	79.2004	Rabah AMIR, Effrosyni DIAMANTOUDI and Licun XUE (lxx): Merger Performance under Uncertain Efficiency
CTN	80.2004	Gains Francis BLOCH and Matthew O. JACKSON (lxx): The Formation of Networks with Transfers among Players
CTN	81.2004	Daniel DIERMEIER, Hülya ERASLAN and Antonio MERLO (lxx): Bicameralism and Government Formation
CTN	82.2004	Rod GARRATT, James E. PARCO, Cheng-ZHONG QIN and Amnon RAPOPORT (lxx): Potential Maximization
		and Coalition Government Formation
CTN	83.2004	Kfir ELIAZ, Debraj RAY and Ronny RAZIN (lxx): Group Decision-Making in the Shadow of Disagreement
CTN	84.2004	Sanjeev GOYAL, Marco van der LEIJ and José Luis MORAGA-GONZÁLEZ (lxx): Economics: An Emerging
		Small World?
CTN	85.2004	Edward CARTWRIGHT (lxx): Learning to Play Approximate Nash Equilibria in Games with Many Players
IEM	86.2004	Finn R. FØRSUND and Michael HOEL: Properties of a Non-Competitive Electricity Market Dominated by

IEM 86.2004 Finn R. FØRSUND and Michael HOEL: Properties of a Non-Competitive Electricity Market Dominated E Hydroelectric Power (lix) This paper was presented at the ENGIME Workshop on "Mapping Diversity", Leuven, May 16-17, 2002

(lx) This paper was presented at the EuroConference on "Auctions and Market Design: Theory, Evidence and Applications", organised by the Fondazione Eni Enrico Mattei, Milan, September 26-28, 2002

(lxi) This paper was presented at the Eighth Meeting of the Coalition Theory Network organised by the GREQAM, Aix-en-Provence, France, January 24-25, 2003

(lxii) This paper was presented at the ENGIME Workshop on "Communication across Cultures in Multicultural Cities", The Hague, November 7-8, 2002

(lxiii) This paper was presented at the ENGIME Workshop on "Social dynamics and conflicts in multicultural cities", Milan, March 20-21, 2003

(lxiv) This paper was presented at the International Conference on "Theoretical Topics in Ecological Economics", organised by the Abdus Salam International Centre for Theoretical Physics - ICTP, the Beijer International Institute of Ecological Economics, and Fondazione Eni Enrico Mattei – FEEM Trieste, February 10-21, 2003

(lxv) This paper was presented at the EuroConference on "Auctions and Market Design: Theory, Evidence and Applications" organised by Fondazione Eni Enrico Mattei and sponsored by the EU, Milan, September 25-27, 2003

(lxvi) This paper has been presented at the 4th BioEcon Workshop on "Economic Analysis of Policies for Biodiversity Conservation" organised on behalf of the BIOECON Network by Fondazione Eni Enrico Mattei, Venice International University (VIU) and University College London (UCL), Venice, August 28-29, 2003

(lxvii) This paper has been presented at the international conference on "Tourism and Sustainable Economic Development – Macro and Micro Economic Issues" jointly organised by CRENoS (Università di Cagliari e Sassari, Italy) and Fondazione Eni Enrico Mattei, and supported by the World Bank, Sardinia, September 19-20, 2003

(lxviii) This paper was presented at the ENGIME Workshop on "Governance and Policies in Multicultural Cities", Rome, June 5-6, 2003

(lxix) This paper was presented at the Fourth EEP Plenary Workshop and EEP Conference "The Future of Climate Policy", Cagliari, Italy, 27-28 March 2003

(lxx) This paper was presented at the 9th Coalition Theory Workshop on "Collective Decisions and Institutional Design" organised by the Universitat Autònoma de Barcelona and held in Barcelona, Spain, January 30-31, 2004

	2003 SERIES
CLIM	Climate Change Modelling and Policy (Editor: Marzio Galeotti)
GG	Global Governance (Editor: Carlo Carraro)
SIEV	Sustainability Indicators and Environmental Valuation (Editor: Anna Alberini)
NRM	Natural Resources Management (Editor: Carlo Giupponi)
KNOW	Knowledge, Technology, Human Capital (Editor: Gianmarco Ottaviano)
IEM	International Energy Markets (Editor: Anil Markandya)
CSRM	Corporate Social Responsibility and Management (Editor: Sabina Ratti)
PRIV	Privatisation, Regulation, Antitrust (Editor: Bernardo Bortolotti)
ЕТА	Economic Theory and Applications (Editor: Carlo Carraro)
CTN	Coalition Theory Network

	2004 SERIES
ССМР	Climate Change Modelling and Policy (Editor: Marzio Galeotti)
GG	Global Governance (Editor: Carlo Carraro)
SIEV	Sustainability Indicators and Environmental Valuation (Editor: Anna Alberini)
NRM	Natural Resources Management (Editor: Carlo Giupponi)
КТНС	Knowledge, Technology, Human Capital (Editor: Gianmarco Ottaviano)
IEM	International Energy Markets (Editor: Anil Markandya)
CSRM	Corporate Social Responsibility and Management (Editor: Sabina Ratti)
PRA	Privatisation, Regulation, Antitrust (Editor: Bernardo Bortolotti)
ЕТА	Economic Theory and Applications (Editor: Carlo Carraro)
CTN	Coalition Theory Network